

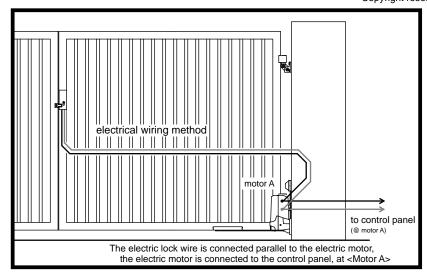
Ground





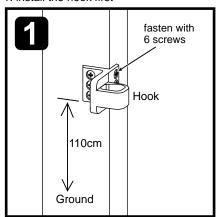




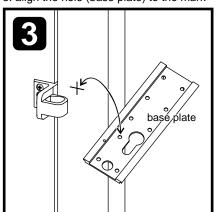


INSTALLATION INSTRUCTIONS:

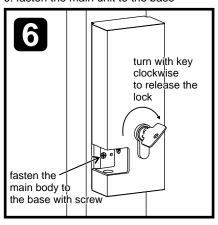
1: install the hook first



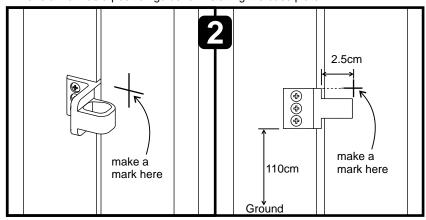
3: align the hole (base plate) to the mark



6: fasten the main unit to the base



2: make a mark as a position guide for installing the base plate



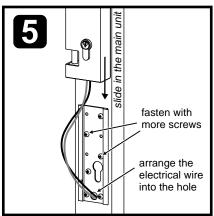
4: install the base plate after aligned to the mark



7: add a stack if it is for swing type gate



5: slide in the main unit



8: installation completed

